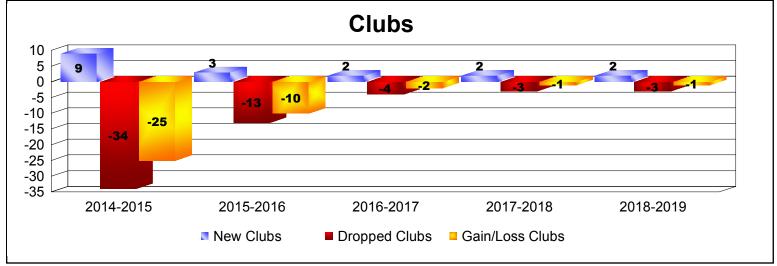
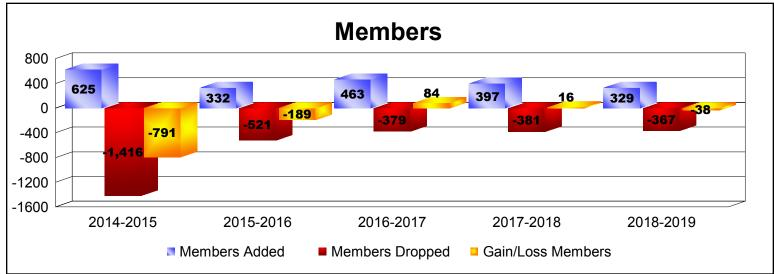
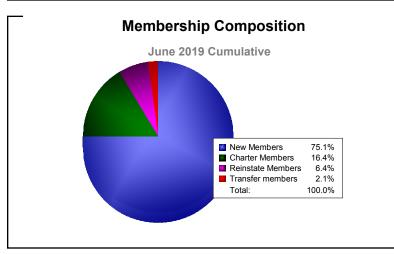
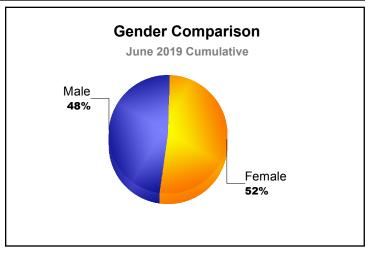
District 301D1 As of June 2019 Cumulative

Year	New Clubs	Dropped Clubs	Gain/ Loss Clubs	New Members	Charter Members	Reinstate Members	Transfer Members	Total Member Added	Total Members Dropped	Gain/ Loss Members
2014-2015	9	-34	-25	259	264	85	17	625	-1416	-791
2015-2016	3	-13	-10	216	71	35	10	332	-521	-189
2016-2017	2	-4	-2	367	56	30	10	463	-379	84
2017-2018	2	-3	-1	308	66	16	7	397	-381	16
2018-2019	2	-3	-1	247	54	21	7	329	-367	-38
Average	4	-11	-8	279	102	37	10	429	-613	-184









MBR0065 Page 1 of 1 10/3/2019 3:08:43PM